

Christy Kayser Direct@1TDitE (D)2gar


What does the CCE support?




**Community-Engaged Learning, which includes** 

•

# What does the CCE support?

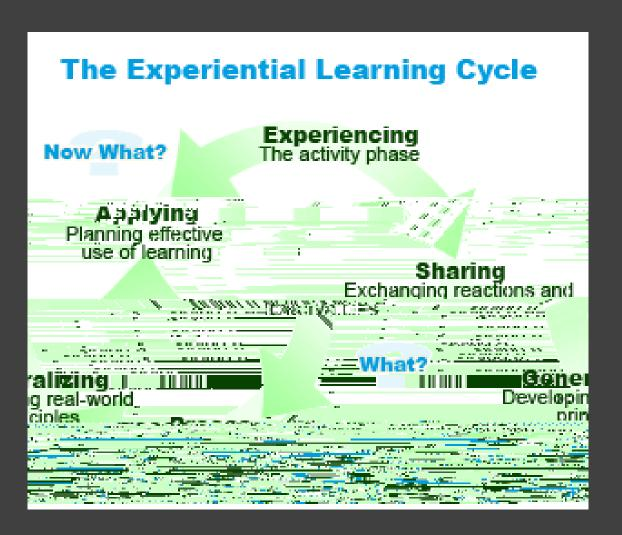


- Community-Engaged Learning
- Academic Service-Learning
  - ASL Designation: sets common definition and ensures best practices.
- Community-Engaged Research
- CCE offers faculty support
  - Course design/project ideas/training
  - Community partner ideas and introductions
  - Connections with other faculty and initiatives.
  - Research collaboration
  - Funding
  - Risk management



### Why Community-Engaged Learning?

## It's Good Pedagogy



#### What does academic



#### Training for academic service-learning (ASL)

- Faculty learning seminar is every spring (plus a shortened version in December).
- Guides faculty through theory and practice of service-learning

- Seminar participants commit to redesigning and teaching an ASL Designated Course within two years
- Faculty Fellows receive \$2400 to teach the initial service-learning course.

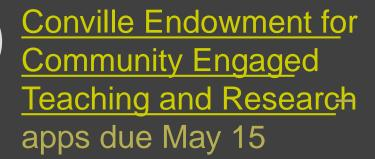
## CommunityEngaged Research(CEnRat USM

Work in which university and community members work collaboratively to address critical societal issues.





Interdisciplinary
Investigations Research
Series
apps due in May 2024





Undergraduate Research

Eagle SPURunding apps

due Mar. 15 & Oct. 15

Faculty Mentor for CEnR Charkarra Anderson Lewis charkarra.andersonlewis@usm.edu

## Learn about our community





